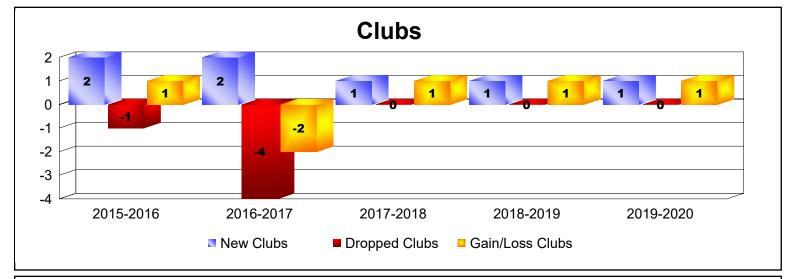
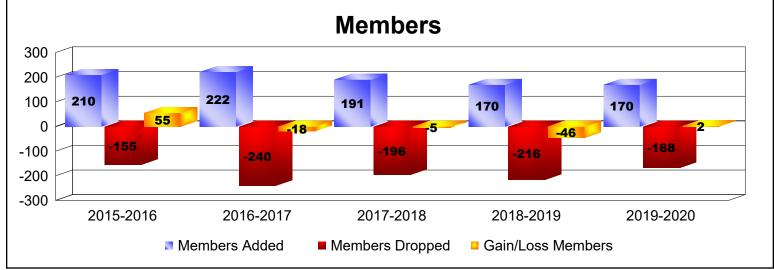
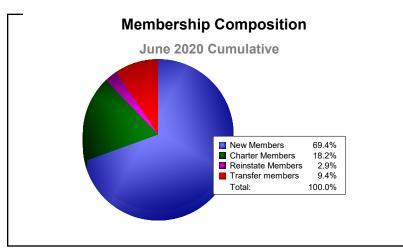
District 2 A3

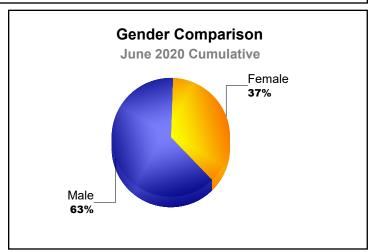
As of June 2020 Cumulative

Year	New Clubs	Dropped Clubs	Gain/ Loss Clubs	New Members	Charter Members	Reinstate Members	Transfer Members	Total Member Added	Total Members Dropped	Gain/ Loss Members
2015-2016	2	-1	1	132	62	12	4	210	-155	55
2016-2017	2	-4	-2	146	58	7	11	222	-240	-18
2017-2018	1	0	1	144	32	8	7	191	-196	-5
2018-2019	1	0	1	106	46	8	10	170	-216	-46
2019-2020	1	0	1	118	31	5	16	170	-168	2
Average	1	-1	0	129	46	8	10	193	-195	-2









MBR0065 Page 1 of 1 7/7/2020 3:39:11AM